

Total Workplace Safety and Health (WSH) Services for WSH2028

15 October 2019













Associate Professor Chia Sin Eng

Senior Consultant Total WSH & RTW Workplace Safety & Health Council

Associate Professor
Saw Swee Hock School of Public Health
Joint Associate Professor
Yong Loo Lin School of Medicine
National University of Singapore

Workforce health a key pillar of the WSH 2028 strategies



Enhance Focus on Workplace Health

A healthy workforce is the outcome of a safe workplace. Conversely, a healthy workforce is also a contributor to safety. This encompasses both the prevention of ODs and the promotion of workforce health.





Build Companies' Capabilities to Promote Workforce Health

- Develop guidelines on job adaptations that employers can take to support workers in managing their chronic diseases.
- Increase companies' access to Total WSH Services.
- Upskill WSH professionals in workforce nealth.
- Raise awareness of measures to promote workers' mental health.



Total WSH Programme

- Framework
- Process Review of A-I-ME
- Total WSH Services & Service Providers

RTW

- What is
- How to be involved



Framework for Total WSH Programme

Total WSH Approach



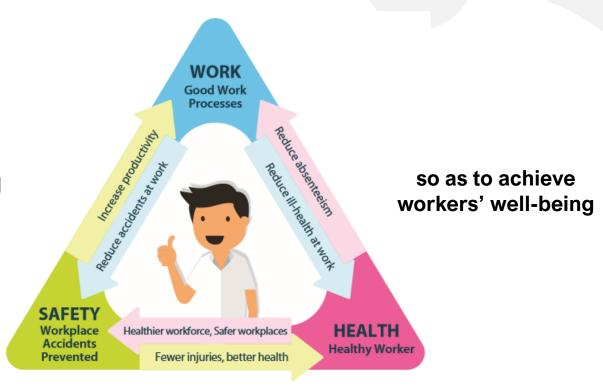
- Total WSH Services
 - Process Review (A-I-ME)
 - Protection and Promotion



Total WSH Approach



Looking at work, safety and health together







Framework for Total WSH Programme

Total WSH Approach



- Total WSH Services
 - Process Review (A-I-ME)
 - Protection and Promotion



Process Review A-I-ME

Assessment



Monitoring & Evaluation

~1-2 months

~10-11 months (including Monitoring & Evaluation)

1. Identify top risks & recommend practical interventions

Company level



WSH Questionnaire

Safety and HR officers fill in 1 set for the whole company



Walk-through Assessment

Worker level



Anonymous Basic Health Survey

Survey open to all staff

2. Implement interventions

Examples



Recommendation of WSH improvements



Health Screening (Pre and Post)



Health Coaching Sessions



Ergonomics
Assessment &
Intervention Sessions



Broad-based Health Promotion Activities

Monitor and evaluate the effectiveness of programme

Examples



Impact on MC days & healthcare costs



Impact on productivity



Return on Investment



Award of Total WSH Service Providers

 Tender to conduct Total WSH Programme (A-I-ME) was given to 4 Service Providers



service provider

How to be involved as Total WSH Service Providers?

 Partner with WSHC designated SPs to offer the health part and how it could integrate with safety



How to be involved as Total WSH Service Providers



ESIS®

Health care service provider



Health care service provider







Health care service provider





How to be involved as Total WSH Service Providers?

- Partner with WSHC designated SPs to offer the health part and how it could integrate with safety
- Offer a Total WSH services

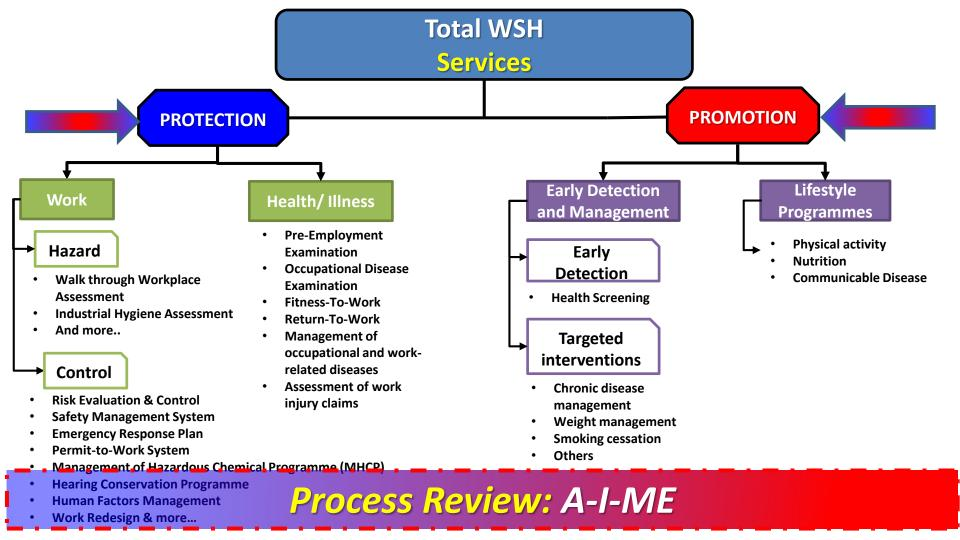


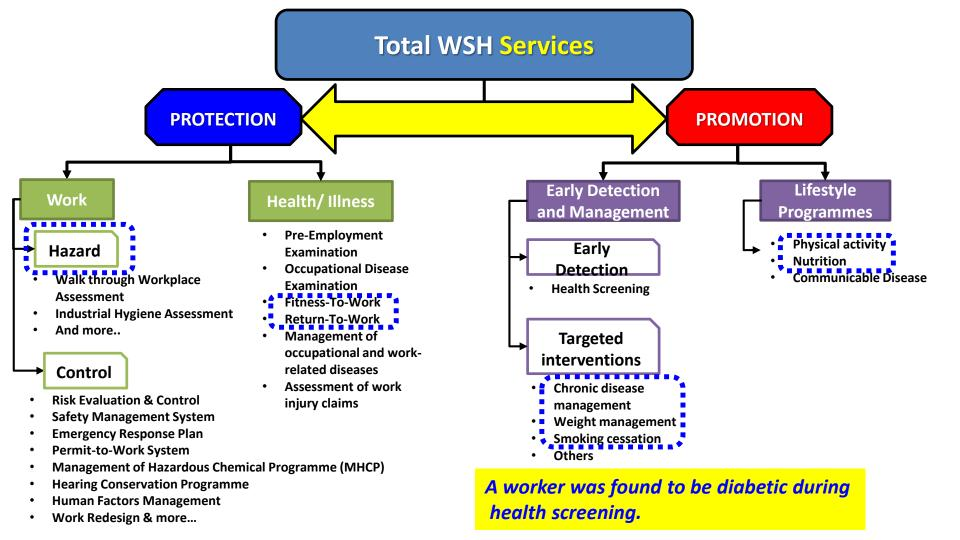
Framework for Total WSH Programme

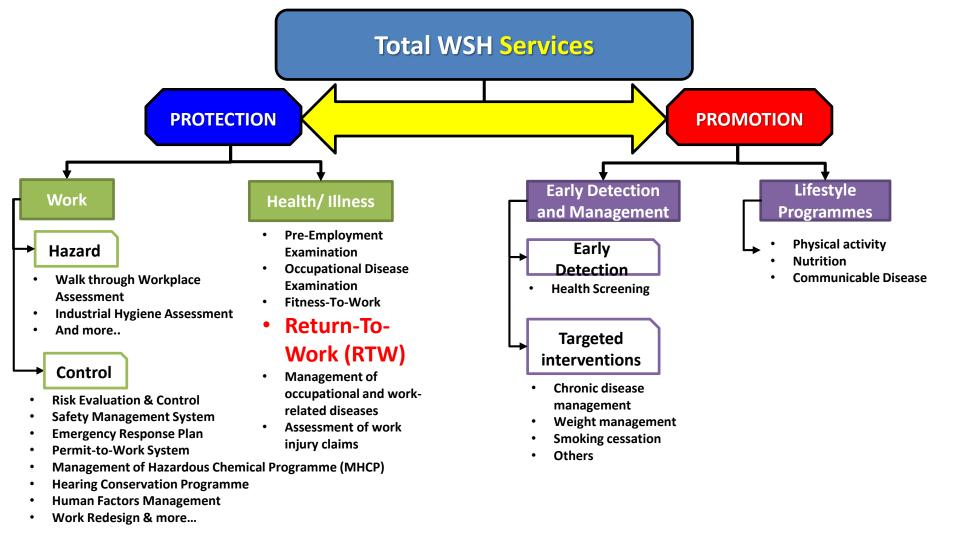
Total WSH Approach

- Total WSH Services
 - Process Review (A-I-ME)
 - Protection and Promotion







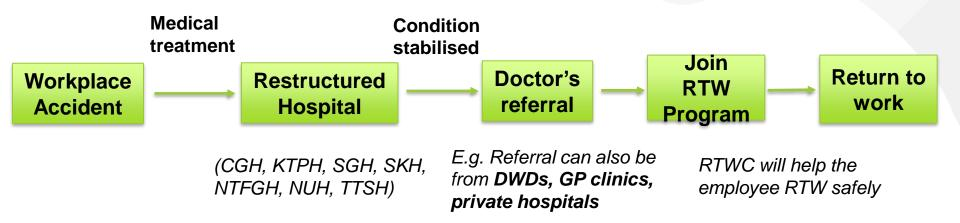


Return To Work (RTW) Programme (Hospital based)

PHASE	RTW JOURNEY	
1	WORKER GETS INJURED Seek medical help at hospital	
2	DOCTOR GIVES MEDICAL HELP AND ASSESSMENT Treat worker and recommend RTW if medically stabilised	
3	RTW COORDINATOR EXAMINES THE CASE Understand worker's job duties, work environment and medical condition (from doctor)	
4	RTW COORDINATOR WORKS WITH DOCTOR, EMPLOYER AND WORKER Develop personalised RTW plan	
5	DISCHARGE FROM PROGRAMME Worker returns to work in a safe and sustainable manner	

Note: The RTW Coordinators are staffs of the public hospitals (e.g. Physiotherapist, Occupational Therapist) Website" www.wshc.sg/returntowork

How to join the Return-to-Work (RTW) Program



For more information, please visit www.wshc.sg/returntowork





Total WSH Programme

- Framework
- Process Review of A-I-ME
- Total WSH Services & Service Providers

RTW

- What is
- How to be involved





Total WSH Programme

- Process Review of A-I-ME
- Total WSH Services with Service Providers

RTW

- Be involved if your hospital is in it.
- Refer workers to the clinic/hospital



A HEALTHIER WORKFORCE, IN A SAFE WORKPLACE



